New Zealand as a village of 100 people



Our population

In our village...



4,242,048

is our usually resident population in 2013. In our village of 100, each person represents **42,420 people**.

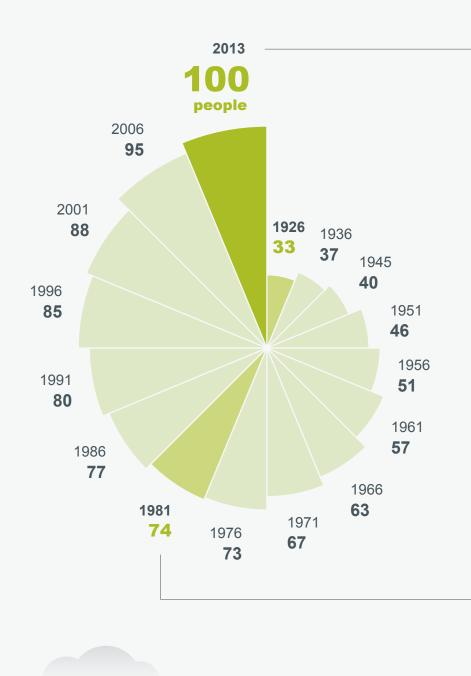
<complex-block><figure>

Our village's population has **tripled** in the last 87 years...

The median age increased by almost **10 years** since 1981...

Our increasing population

Based on the census usually resident population count



Age group and median age By sex, for the census usually resident population count

1981 Age (years) 2013 80 60 38.0 40 28.1 20 2 0 4 2 4 4 2 0 2 4 People People Male Female Median age (years)



5 people

joined the village between 2006 and 2013, compared with **7 people** between 2001 and 2006.



14 people

in the village are of Māori ethnicity. Of these, **5** are aged under 15 years.

Cultural diversity in our village

Of the 100 people in our village...



Languages we use*

people

English

Māori

Samoan

Hindi

French

German

Yue

7

each

each

Northern Chinese

Sinitic not further defined

Not elsewhere included **

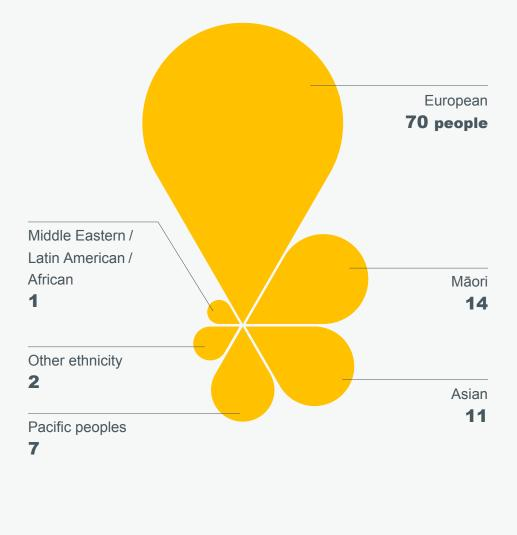
For the census usually resident population count

Ethnic groups

Language

Our ethnic groups*

For the census usually resident population count



Not elsewhere included **

- 5
- * Multiple answers possible so will total more than 100.
 ** Not elsewhere included: Don't know, refused to answer,
 response unidentifiable, response outside scope, and not state
- response unidentifiable, response outside scope, and not stated.



Asian ethnic groups

in our village **almost doubled** in size since 2001.



1 in 5 Māori

Tongan

Tagalog

Afrikaans

Spanish

Korean

Other (including New Zealand Sign Language)

in our village can hold a conversation in **te reo Māori**. Of those, just **over a quarter** are aged under 15 years.

Education and employment



Education

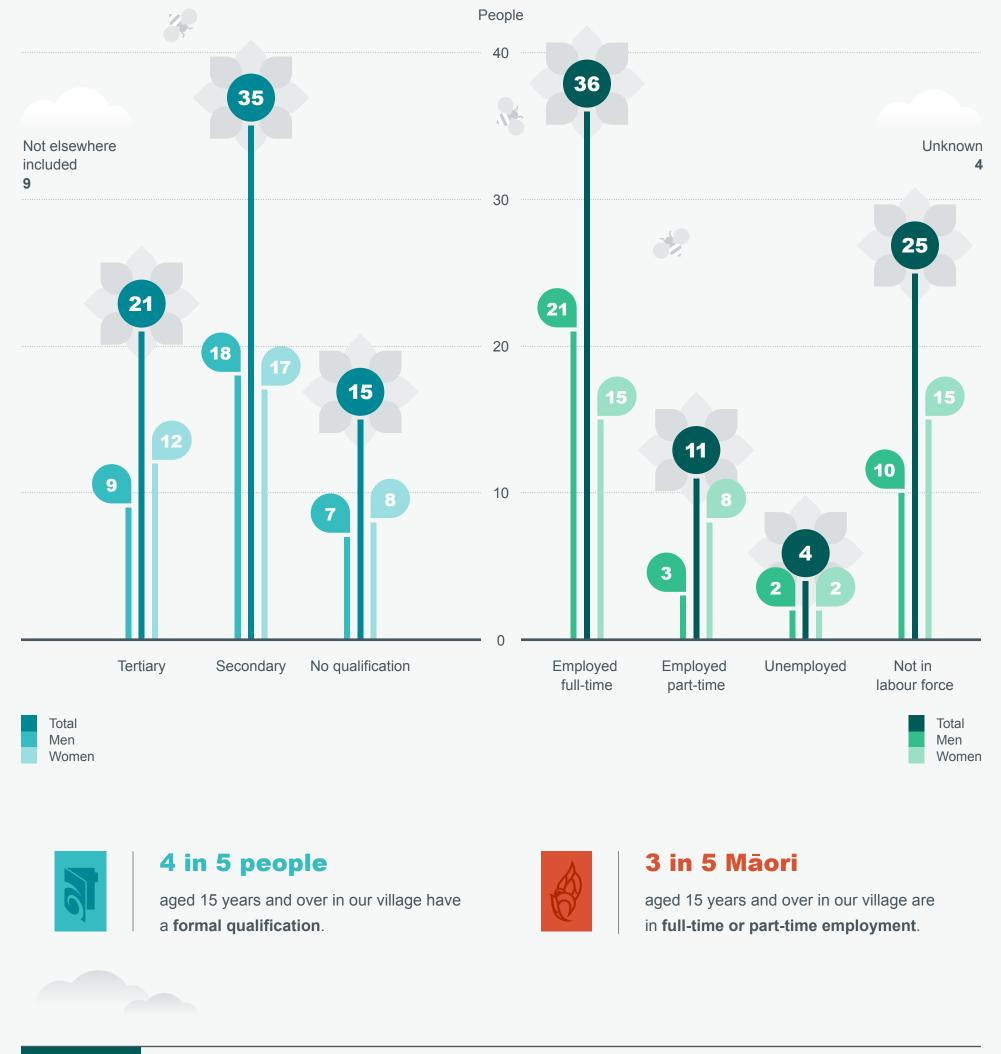
In our village, 80 people are aged 15 years and over...

Formal qualifications

By sex, for the census usually resident population count aged 15 years and over

Work status

By sex, for the census usually resident population count aged 15 years and over



Occupation

The main occupations of the people in employment are...

Occupation

For the employed census usually resident population count aged 15 years and over

Professionals	10		Ĩª £ 0 ĮĮ́∖				- - - - - - - - - -
Managers	8						
Clerical and administrative workers	5						
Technicians and trades workers	5	<u>ا</u> ب					
Labourers	5						
Community and personal service workers	4						
Sales workers	4		₽╧ ╢\$ŧ	Ó			
Machinery operators and drivers	2						
	People	0	2	4	6	8	1



Professionals

occupational group in our village **increased the most** since the 2006 Census.



Labourers, professionals, and managers

were the **three most common** occupational groups for Māori in our village.



10

Income

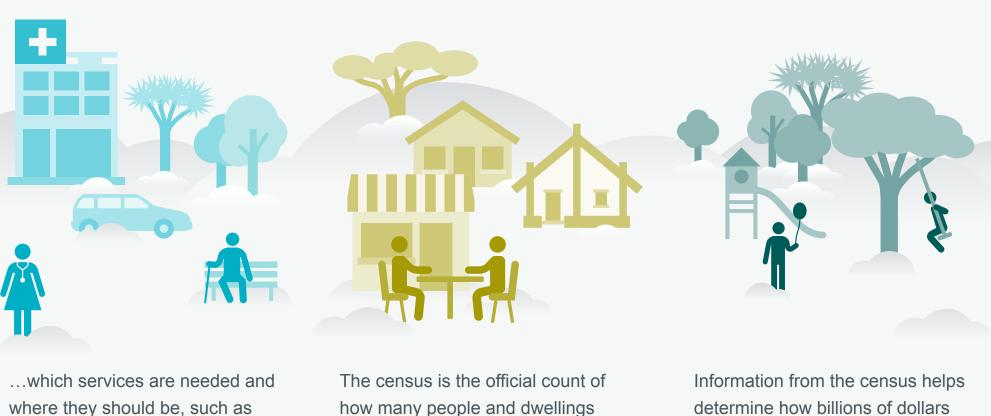
The income of people in our village...

Personal income

For the census usually resident population count aged 15 years and over



Your information helps to make decisions on...



...which services are needed and where they should be, such as hospitals, kōhanga reo, schools, roads, public transport, and recreational facilities. The census is the official count of how many people and dwellings there are in New Zealand. It is used by councils, community groups, iwi, and businesses to plan for the future.

and more...

Visit our website for more information

www.stats.govt.nz/census

Note: This infographic was developed to illustrate key results of the 2013 Census using the concept of New Zealand as a village of 100 people. All results have been calculated from the total population of New Zealand. This data has been randomly rounded to protect confidentiality. Individual figures may not add up to totals.



of government funding is spent in

the community.